FTP Implementation Committee Meeting #6 Webinar

presented to

FTP Implementation Committee

November 9, 2022



Your Florida. Your vision. Your plan.

Welcome and Introductions

Click Here to Change Who/What You See On The Screen

Click Here to Open the Chat Window

đΧ

SENO

ŝ

°01

Enter your message

Send to

Everyone

X CHAT

Meeting ID 399-776-813

Type Your Questions and Comments Here

Meeting link

https://global.gotomeeting.com/join/399776813

Click Here to Change Who Your Comment Can Be Viewed By

Hide Everyone 💲

Click Here to Share Your Webcam

Z

Screen

12

Camera

Mic

8

Leave

Click Here to Mute Yourself

Today's Agenda

Committee Introductions and Partner Updates

Updates

- SIS policy
- EV charging
- Federal grant information sessions and grant process
- Highway Safety Plan

Discussion

- Carbon Reduction Strategy
- Resilience Action Plan



Committee Introductions and Partner Updates



STRATEGIC INTERMODAL SYSTEM

Policy Plan

SIS Policy Plan Implementation

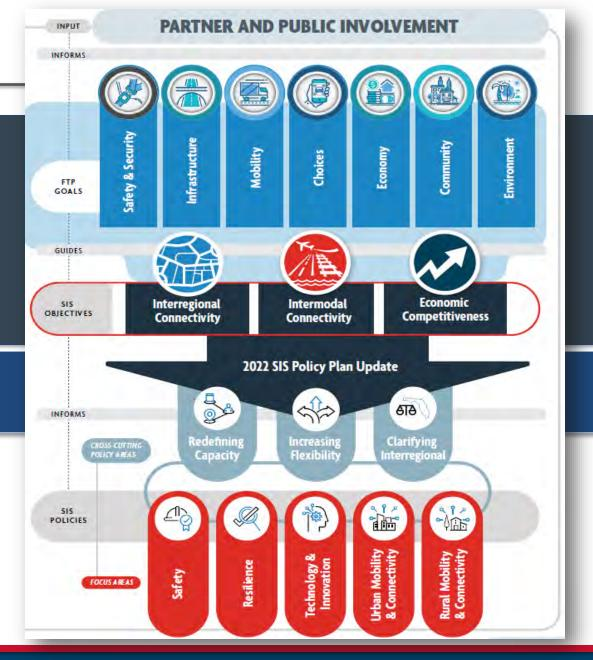


March 2022 fdot.gov

å

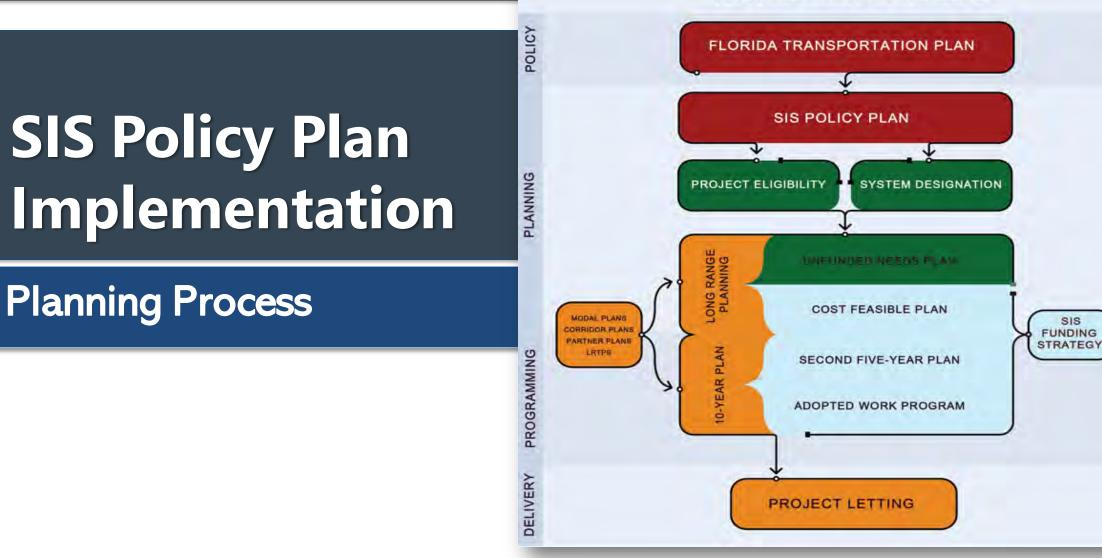
SIS Policy Plan Implementation

Policy Framework





STRATEGIC INTERMODAL SYSTEM (SIS) PLANNING PROCESS





SIS

FUNDING

SIS Policy Plan Implementation | Key Action Items

Evaluate policy changes and further determine how they impact the SIS

Update FDOT procedures, handbooks, other guidance documents, maps, lists, brochures, and other public information materials related to the SIS

Provid policie

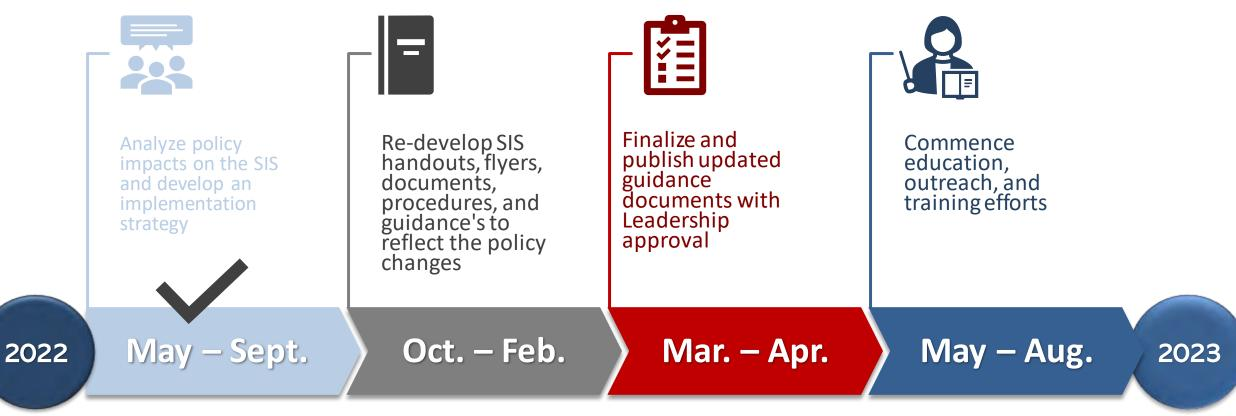
Provide training as needed for FDOT staff and transportation partners to implement new policies

Mo

Monitor the outcomes of implementation efforts and evaluate the effects of policy changes on the SIS



SIS Policy Plan Implementation | Timeline




*Timeline is subject to change



SIS Policy Pilot Study





Establish criteria and process for funding off-SIS projects through the SIS program.

Off-SIS Eligibility Criteria

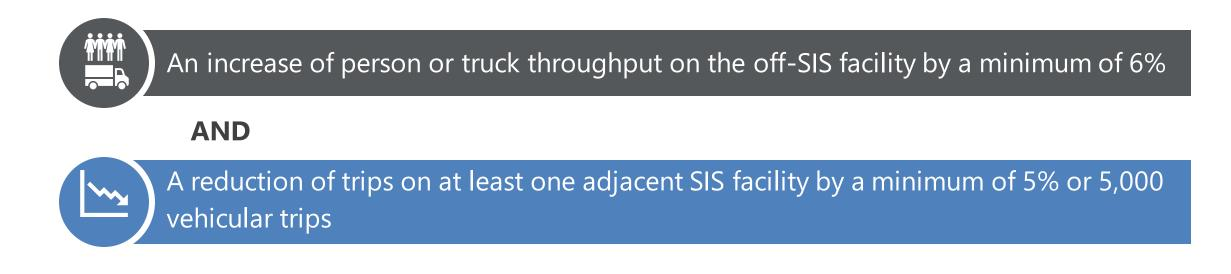
Eligible Facilities: Projects **must** be on an eligible facility. Criteria for eligibility is determined by functional classification of the facility **and** traffic volumes such as existing annual average daily traffic (AADTs) and annual average daily truck traffic (AADTTs).

Eligible Project Types: Any project **supporting SIS facilities** that are ready for **construction** or **design-build** involving at least two elements **and** meets all evaluation criteria requirements.



Off-SIS Evaluation Criteria

Evaluation Criteria: Projects must meet specific criteria related to throughput on the project facility and trip reduction on the adjacent SIS facility or facilities by demonstrating...



Project Selection Criteria

Projects will be evaluated following existing SIS project selection consideration factors.

Particular attention will be given to

- District priority ranking,
- Projects enhancing modal choice,
- Projects with a *community-centric focus*, and
- Projects that *diversify SIS funding and improvement types*.





Chris Edmonston

Systems Implementation Office 605 Suwannee Street, MS 19 Tallahassee, FL 32399 Chris.Edmonston@dot.state.fl.us www.fdot.gov/planning/sis 850.414.4813








and they are


EV Infrastructure in Florida



- Develop alternative fuel infrastructure
- Expand statewide access to emerging mobility solutions through EV charging stations
- Deploy surface transportation infrastructure to support EV charging









Funding for Electric Vehicle Infrastructure in the BIL

Formula Program

- National EV Infrastructure Program
- \$5 billion to state DOTs over 5 years
- \$198 million to Florida (\$29 million in FY22)

Discretionary Grant Program

- \$1.25 billion
- MPOs, local governments, & Tribes

EV infrastructure must be on the Alternative Fuel Corridor network.



Alternative Fuel Corridors







6,168 total miles





Interested Parties

Utilities

- Duke, FPL, Seminole, OUC and others
- Retailers
 - Wal-Mart,7-Eleven, Busy Bee, RaceTrac
- EV Infrastructure Providers
 - Electrify America, EVGo, ChargePoint, Blink



Florida's EV Deployment Plan

- Requirement to access NEVI funds
- Framework for implementation
- Supports charging in rural and underserved areas
- Supports emergency evacuations and resiliency
- Submitted on August 1



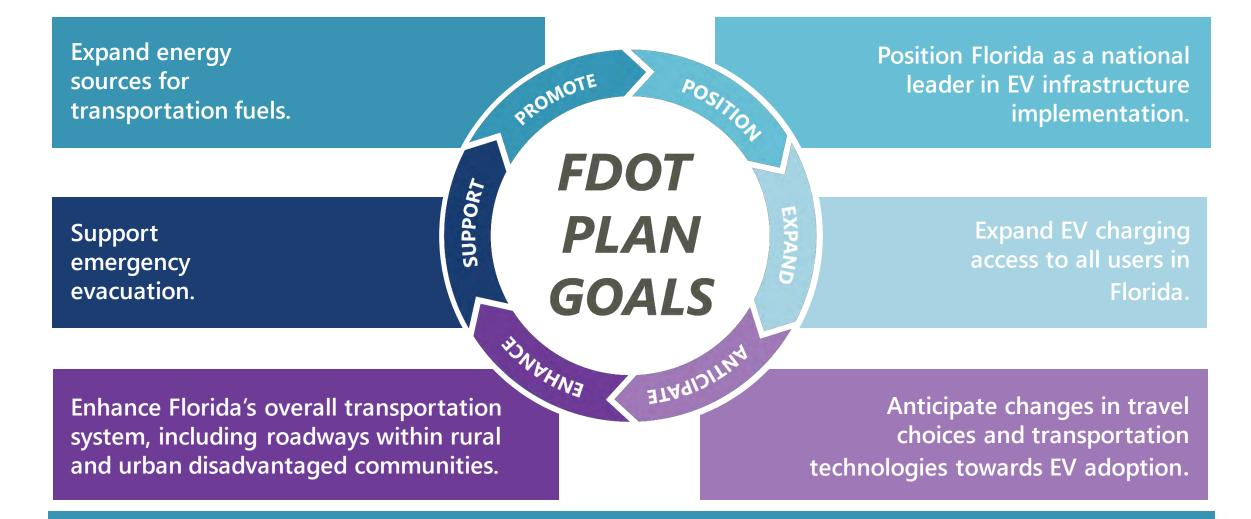


Community and Stakeholder Engagement





Goals for Florida's Plan





Looking Ahead





Stay Aware. Stay Alert.



April Combs Statewide Planning Coordinator Phone: 850-414-4817 Email: April.Combs@dot.state.fl.us





Federal Discretionary Grants Update



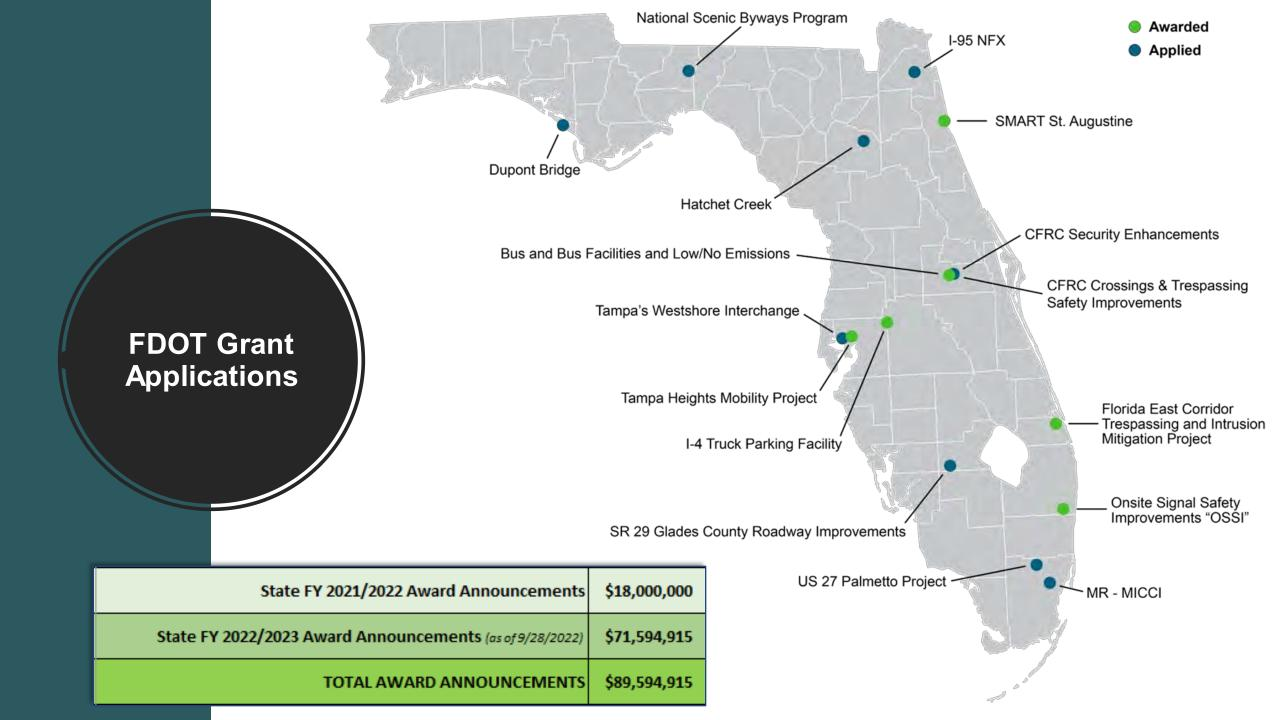


November 9, 2022





Sralegic development



RAISE Awards

SMART ST. AUGUSTINE

Fanding Opportunity for the Department of Transportation's National Infrastructure Investment Program (RAISE Grant) for Fiscal Your 2022 NOFO: G4910-9X

East Coast Corridor Trespassing and Intrusion Mitigation Project

- Award Amount: \$24,938,138
- District 4

Smart St. Augustine

- Award Amount: \$12,263,159
- District 2





Recent Awards

West Central Florida I-4 Truck Parking Facility

- INFRAAward: \$15,000,000
- District 7

Onsite Signal Safety Improvements "OSSI"

- CARSI Award: \$12,919,248
- District 4

West Central Florida I-4 Truck Parking Facility

Florida Department of Transportation, District 7



Proactive Approach

- Maximize Federal discretionary funds for Florida
- Support local governments and partners
- Discuss project partnerships now
- Support project diversity
- Find creative match solutions





Grant Information Sessions Recap

Locations to Date

250 attendees + 500 on webinar
Tampa Chipley Orlando

Top Questions Received

- What are the match requirements?
- What is the benefit of using LAP?
- What is planning consistency?

Sessions Coming Soon

- Sertow January 18
- **Q** Destin January 24
- ♀ Jacksonville January 26
- O Miami February 15
- **Q** Fort Lauderdale– February 16








Find Matching Funds

- Identify partners that can potentially provide match
- Funds must be state or local
- Think outside of the box





NEPA Considerations for Federal Transportation Grants to Local Agencies

WHO WILL TAKE THE LEAD? **FHWA** will approve NEPA documents for local agencies who receive grant funds directly from the federal government (no involvement with FDOT)

FDOT will approve NEPA documents for local agencies who are co-applicants with FDOT or who have a LAP Agreement with FDOT for the project





Florida Department of Transportation 605 Suwannee Street

RON DESANTIS GOVERNOR

JARED W. PERDUE, P.E. Tallahassee FL 32399-0450 SECRETARY

April 14, 2022

Hvdi Webb Port Director & CEO **PortMiami** 1015 North America Way. Miami, Florida 33132

RE: Rebuilding American Infrastructure with Sustainability and Equity (RAISE) Grant, FY 2022. PortMiami Net Zero Program: Cargo Supply Chain Master Plan Project

Dear Mrs. Webb:


This letter confirms the Florida Department of Transportation and Miami Dade County have previously executed a contract to provide funding for PortMiami's Upland Cargo Improvements. The project programming is included in a prior Transportation Improvement Program/State Transportation Improvement Program.

FPID 440616-1-94-02

- Contract Executed in State Fiscal Year 2020/2021
- Contract Expiration: June 30, 2026
 - o State Funds: \$18,340,024
 - Local Funds: \$18,340.024

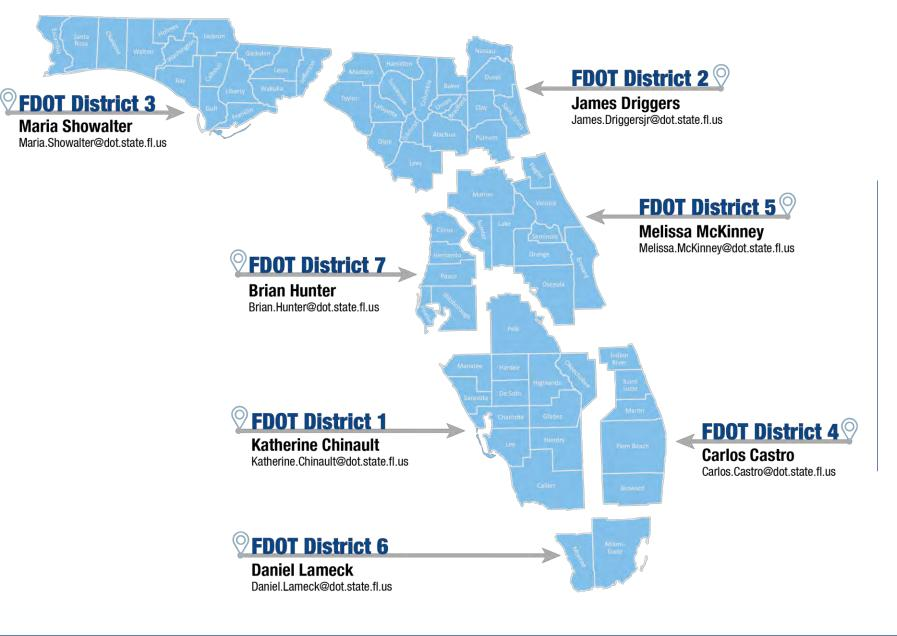
Please note only work started after execution of a contract amendment would be eligible for federal reimbursement if PortMiami is successful with their application.

Once completed, this capital investment in surface transportation will improve the safety, environmental sustainability, quality of life, economic competitiveness, and efficiency of the movement of goods in the Southeast.



Letters of Consistency

- Issued by FDOT for local projects
- Projects consistent with Work Program or Florida Transportation Plan
- Coordinate through local District
- Reach out early in application development process



Grant Coordinators



Questions



11/9/2022

HIGHWAY SAFETY PLAN

presented to

FTP Implementation Committee

presented by

Lora Hollingsworth Chief Safety Officer









PURPOSE OF HIGHWAY SAFETY PLAN

Implementation tool of the Strategic Highway Safety Plan

Documents safety planning process and problem identification

Identifies performance targets and countermeasure strategies

Guides highway safety program funding









PROPOSED CHANGE IN FEDERAL REQUIREMENTS

- » New Triennial Framework
 - Triennial Highway Safety Plan
 - Annual Grant Application
 - Annual Performance Report
- » Timing
 - Year 1: Triennial HSP (due July 1) and Annual Grant application (due August 1)
 - Years 2 and 3: Only Annual Grant application (due August 1)
- » Meaningful public participation and engagement



PUBLIC AND PARTNER ENGAGEMENT

» Separate Public and Partner Engagement Plan

- Identify stakeholders
- Prepare briefings materials
- Conduct statewide webinar
- Hold public comment period
- Provide website resources
- » Document outcomes in the Triennial HSP







ONE LIFE LOST IS TOO MANY





FATALITIESSERIOUS INJURIESON FLORIDA'S ROADS EACH DAY

Lora Hollingsworth, P.E.

Chief Safety Officer

lora.Hollingsworth@dot.state.fl.us



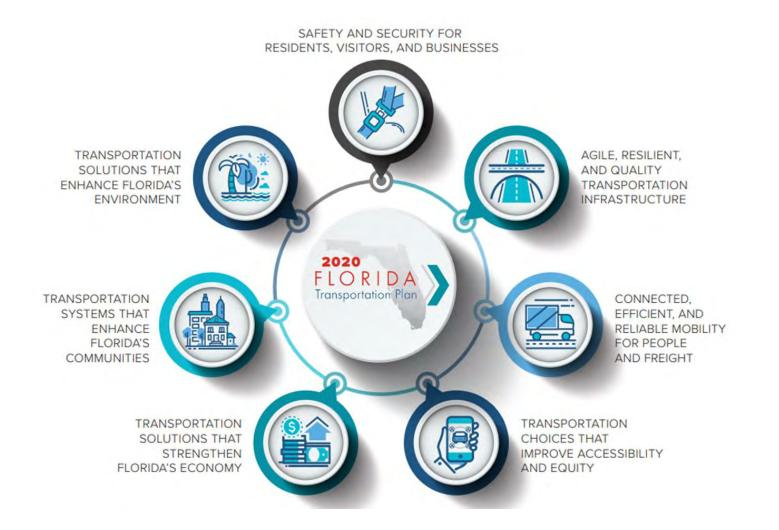
CARBON REDUCTION STRATEGY

November 9, 2022

FTP Implementation Committee Meeting



Florida Transportation Plan Alignment

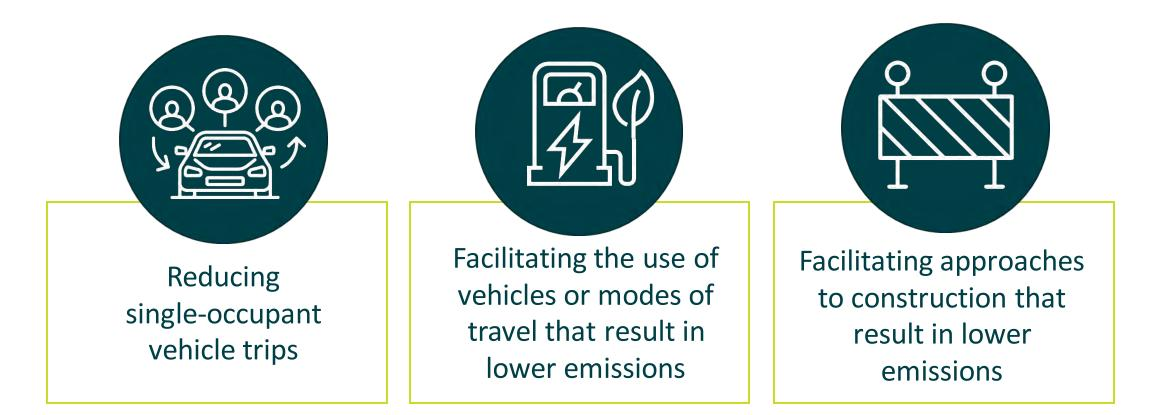






Federal Goals

Reduce transportation emissions by:







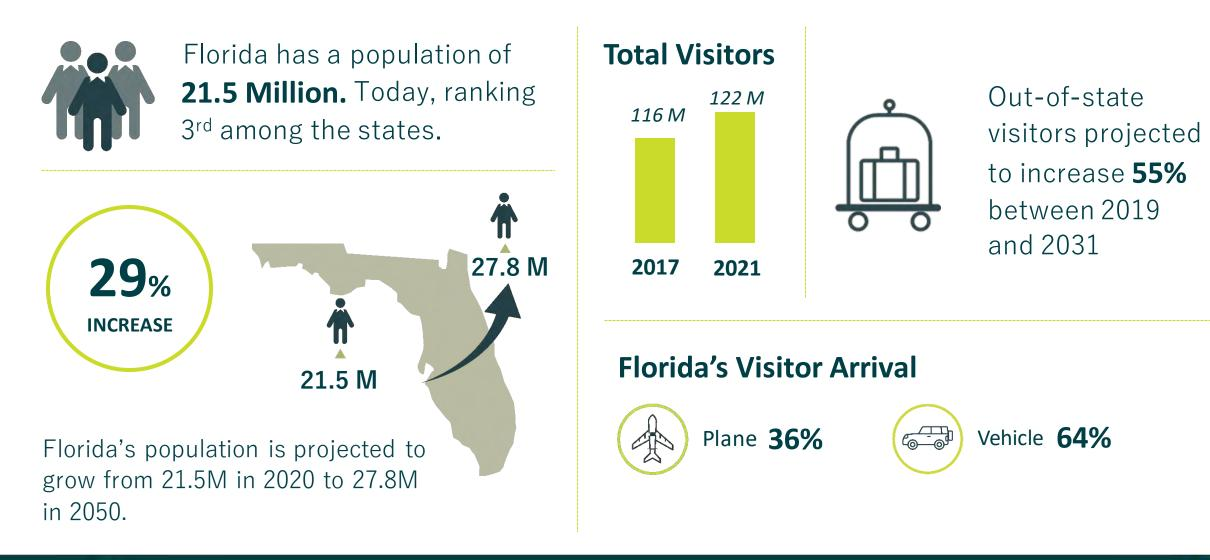
Carbon Reduction Strategy Approach







Florida Trends and Conditions: Population







Florida Trends and Conditions: Urban Areas

9 out 10 Floridians live in **urban areas**



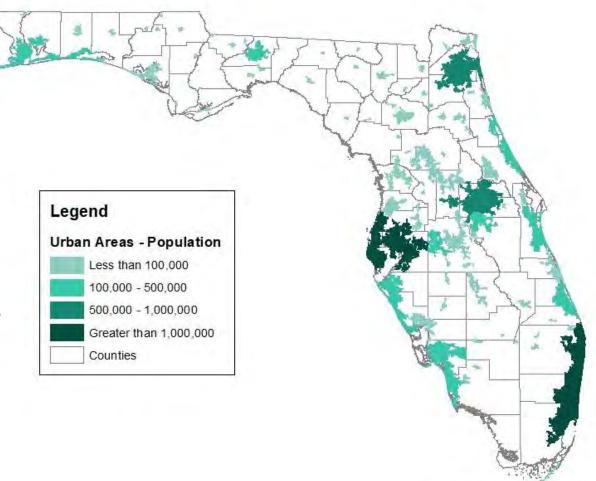
580 new residents everyday

60% of growth projected to be in $10\ counties$

- Orange
- Hillsborough
- Miami-Dade
- Lee
- Palm Beach

- Broward
- Polk
- Osceola
- Duval
- Pasco

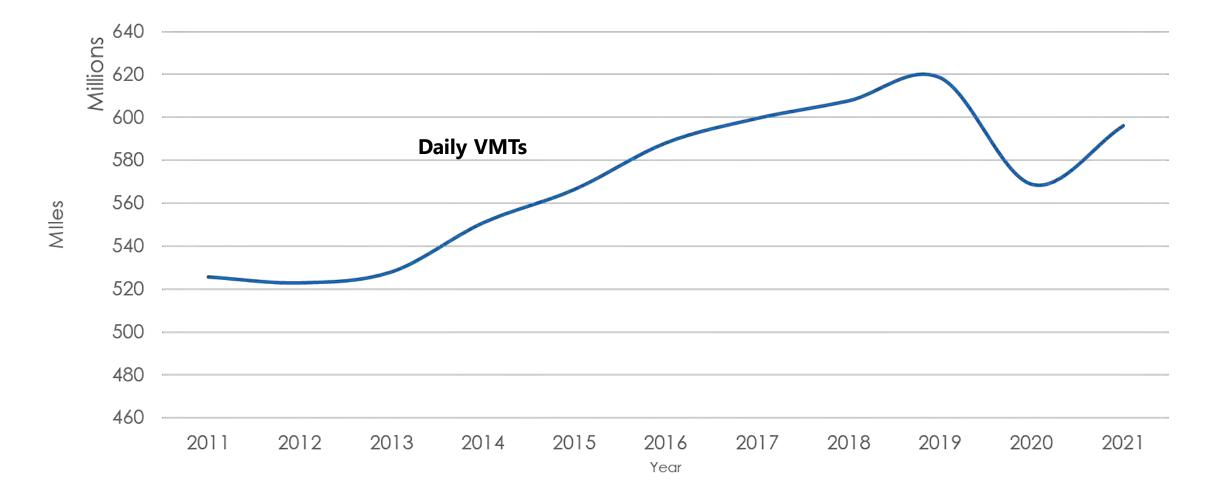




50



Florida Trends and Conditions: Vehicle Miles Traveled

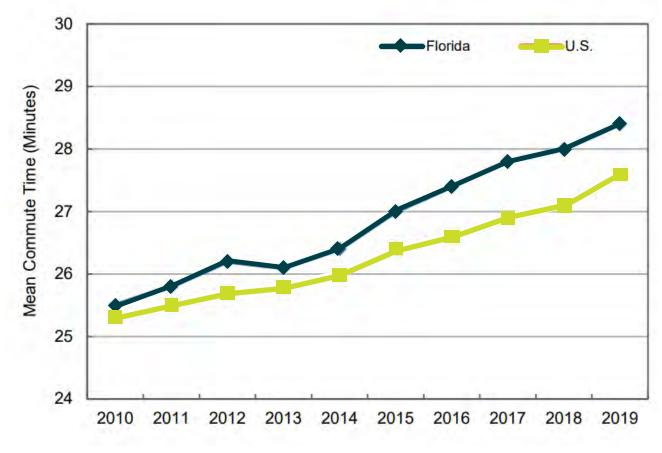






Florida Trends and Conditions: Commute Times

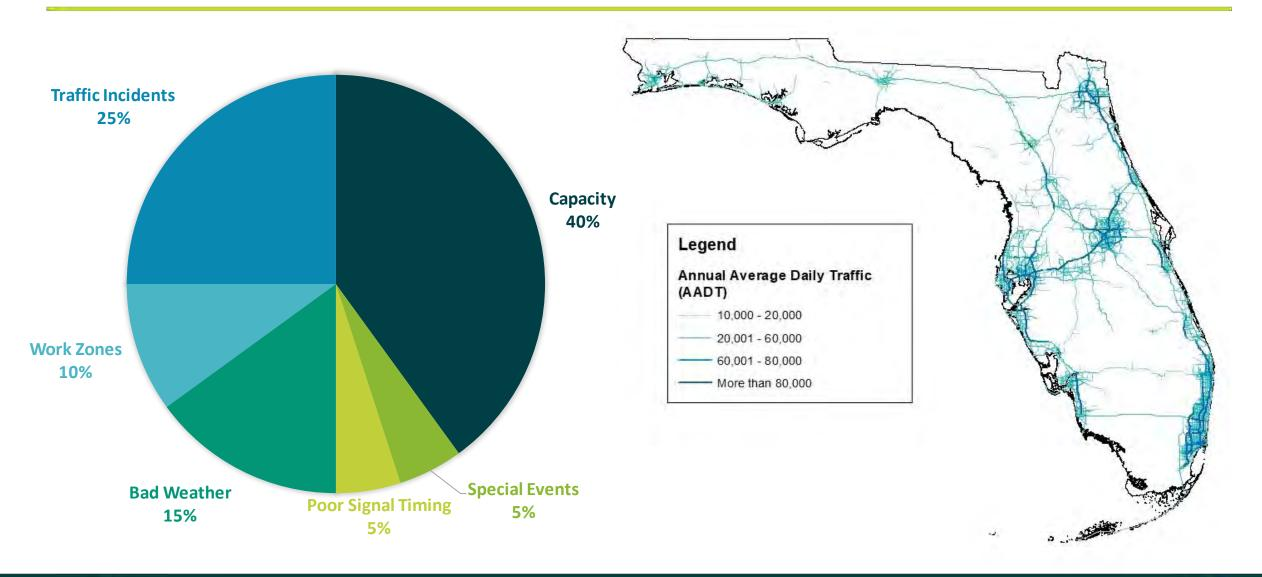
- In 2019, Florida's average commute time was 28.4 minutes
- Average commute times have grown by 11.4% over the last decade
- 18.7% of Floridians have commutes of 45 minutes or longer



Source: FDOT 2019 Commuting Trends in Florida



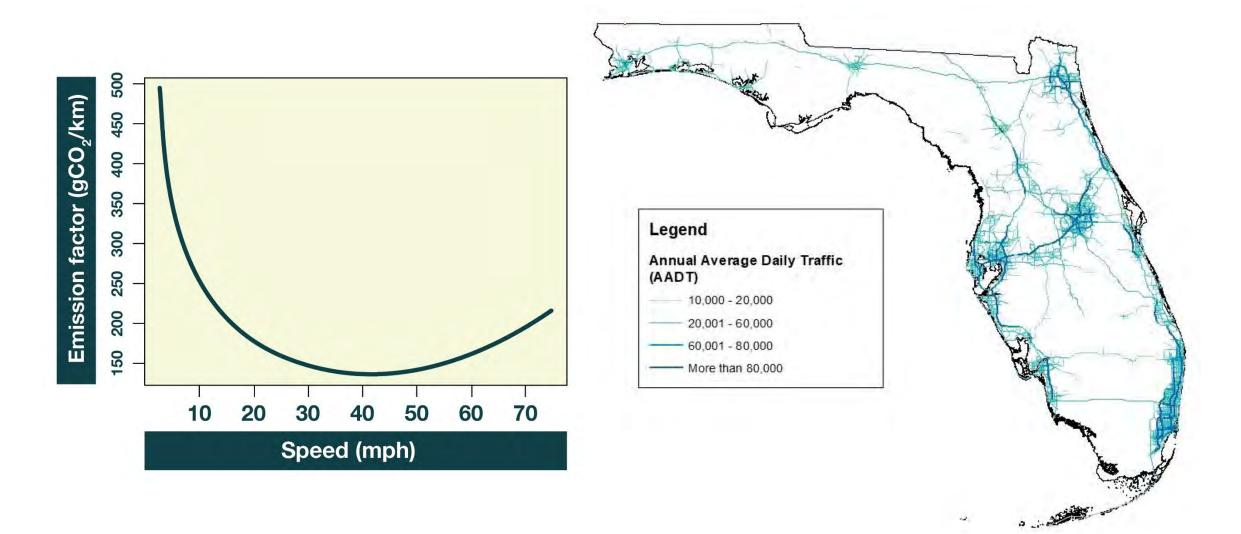
Florida Trends and Conditions: Congestion and Traffic Volumes







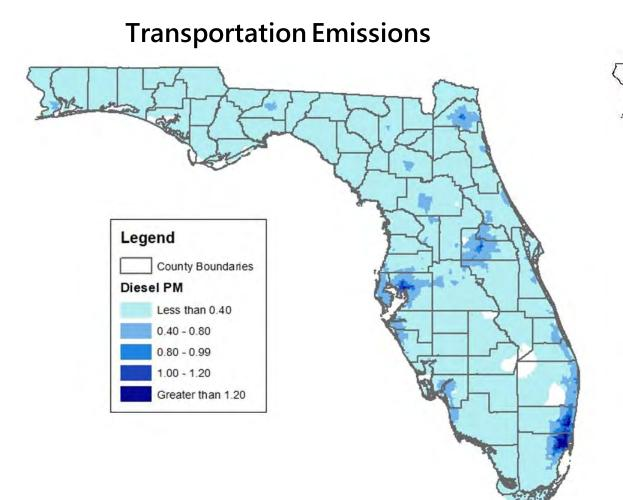
Florida Trends and Conditions: Speed and Emissions



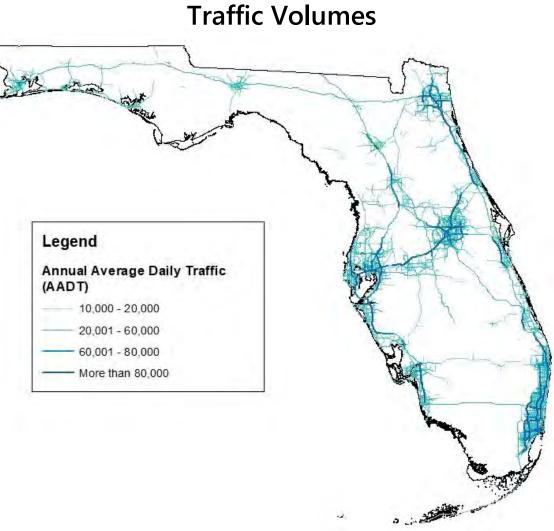




Florida Trends and Conditions: Traffic Volumes and Emissions



·

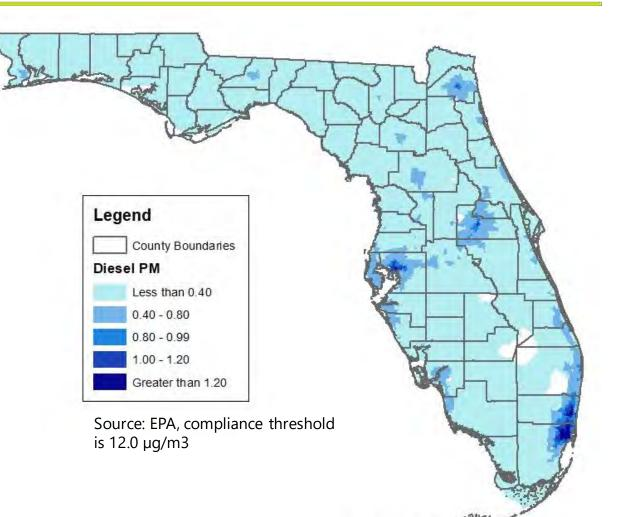






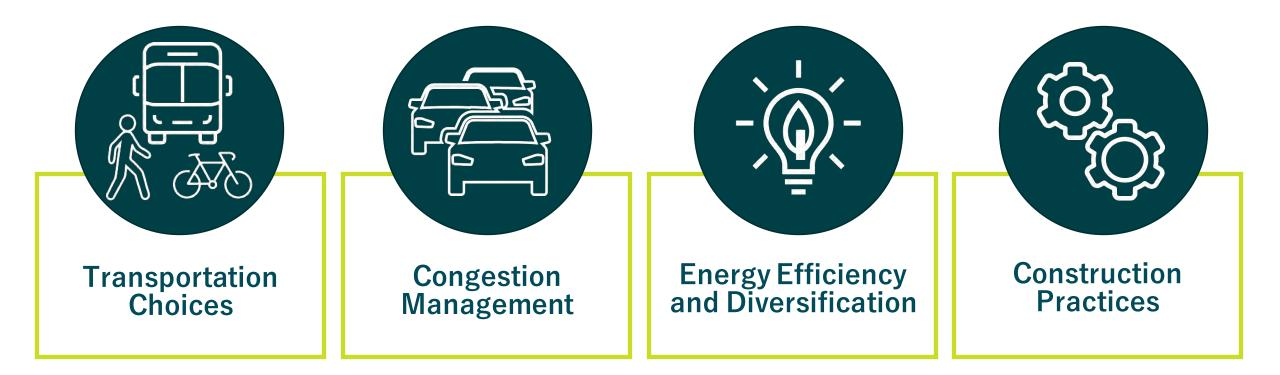
Florida Trends and Conditions: Emissions

- Florida ranks among the top 15 states for diesel emissions
- Diesel emissions are most concentrated in urbanized areas





Carbon Reduction Strategy Themes







Carbon Reduction Strategy Objectives



Provide safe and convenient transportation options that appeal to consumers.



Improve traffic flow and reduce congestion and idling.



Safely improve energy efficiency and diversify energy sources.



Reduce climate impacts from construction of transportation facilities





Carbon Reduction Funding



- \$320.4 million in formula funding to Florida over 5 years
- 65% urbanized areas
- 35% statewide



Funding is based on population

- Urbanized Areas >200,000
- Urbanized Areas 50,000-200,000
- Urban Areas 5,000-50,000
- Areas <5,000</p>



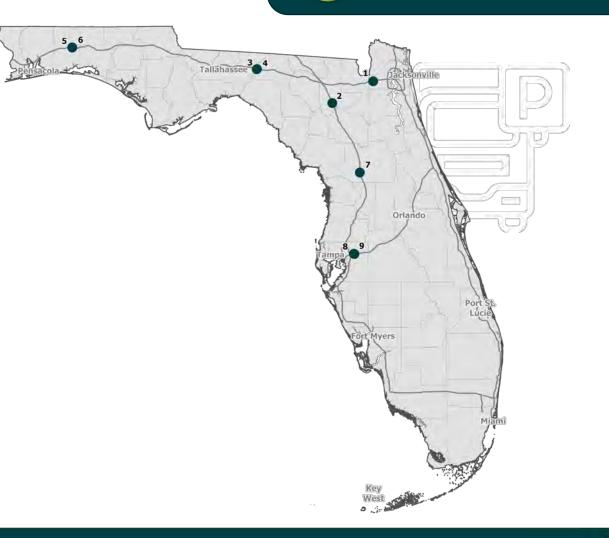


Truck Parking Statewide Initiative

NEW Statewide Initiative

60

- 35% statewide funding
- FY 2023
 - \$15 million
 - 9 facilities
- Currently programing
 - FY 2024
 - FY 2025





Upcoming Activities







How can we improve our Carbon Reduction Strategy efforts?





CARBON REDUCTION STRATEGY

Stay Aware. Stay Alert.



April Combs

Statewide Planning Coordinator

Phone: 850-414-4817 Email: April.Combs@dot.state.fl.us



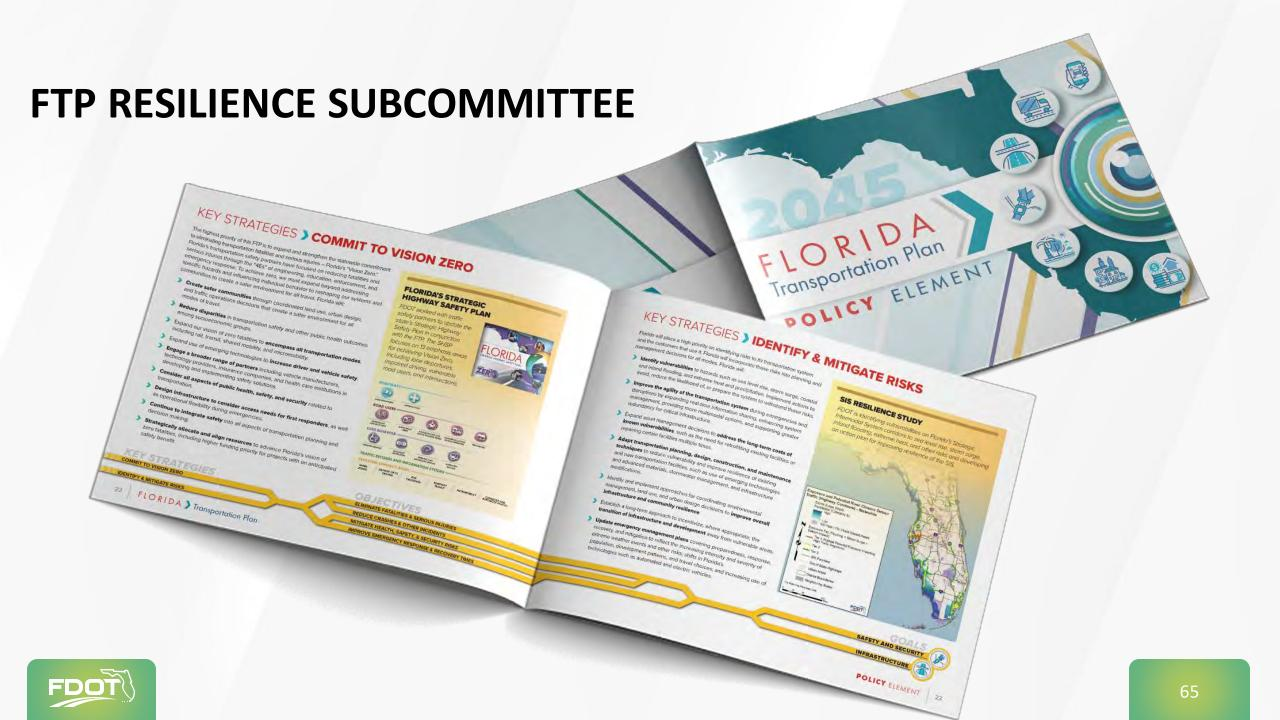
RESILIENCE ACTION PLAN

FTP Implementation Committee

November 9, 2022

Presented by:

Jennifer Z. Carver, AICP



FTP RESILIENCE SUBCOMMITTEE

FROM STRATEGY TO ACTION > RISKS

Why is this strategy important?

FLORIDA Transportation Plan

Q P

0000

Q L



T.S.

het

TA

FLORIDA Transportation Plan Transportation Plan IMPLEMENTATION EMENT Sks

IMPLEMENTATION ELEMENT 15

IDENTIFY & MITIGATE RISKS PRIORITY IMPLEMENTATION ACTIONS COLLABORATION

NCE & DATA

POLICY, PLANNING, & DECI


RESILIENCE POLICY

- Ability to adapt to changing conditions and prepare for, withstand, and recover from disruption
- Identify risks, particularly related to
 - Storms
 - Flooding
 - Sea level rise
- Access potential impacts
- Employ strategies to avoid, mitigate, or eliminate impacts





FDOT RESILIENCE ACTIVITIES





INHERENT RESILIENCE

- → Traffic signals
- Pavement markings
- Roundabouts
- High mast lighting
- Materials





INHERENT RESILIENCE

- Stormwater/drainage design procedures
- Nature-based solutions
- Context sensitive, complete streets
- ⇒ Local partner coordination






FDOT MANUAL UPDATES


Drainage Manual

- Section on Resilience Considerations
- Identify inherent resilience



PD&E Manual

 Guidance for required Sea
Level Impact
Projection Study
(if in Coastal
Building Zone)





OTHER RECENT FLORIDA ACTIVITIES

- Sea Level Impact Projection (SLIP) Studies
- Resilient Florida
- ➤ Florida Flood Hub
- Establishment of Florida's Chief Resilience Officer
- → Resilience Action Plan (RAP)





RESILIENCE ACTION PLAN GOALS



Recommend strategies to enhance infrastructure and operational resilience Recommend design changes for existing and new facilities



Enhance partnerships to address multijurisdictional resilience needs

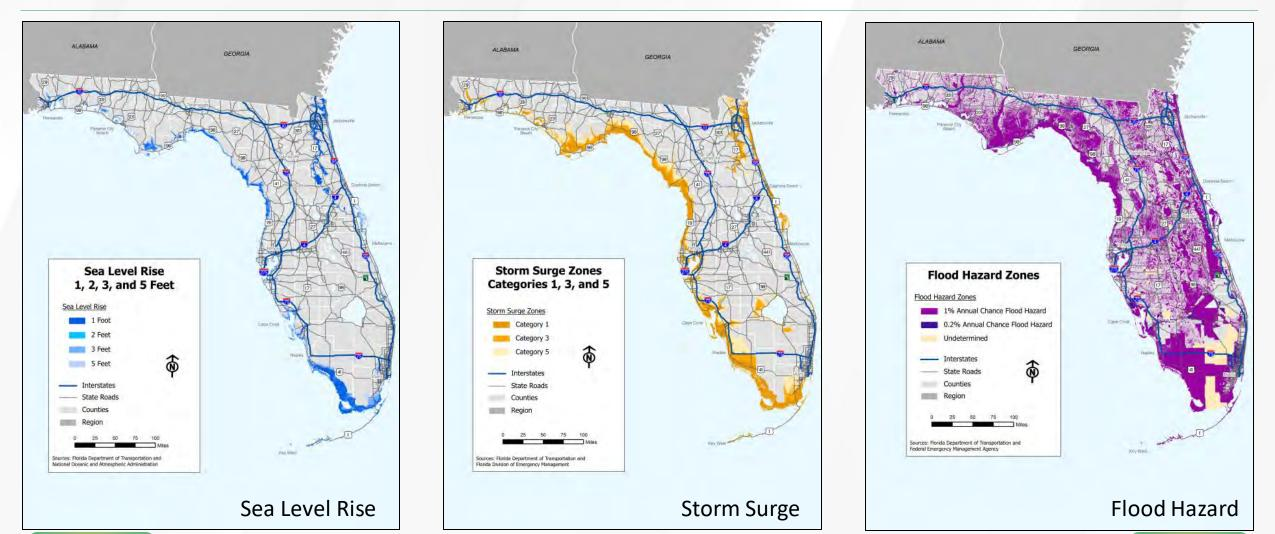


RESILIENCE ACTION PLAN ELEMENTS





VULNERABILITY ASSESSMENT



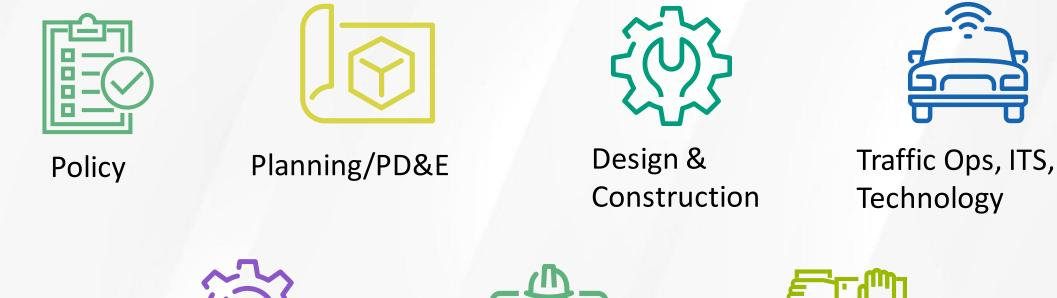


VULNERABILITY ASSESSMENT

- Identify extent of potential hazards and document vulnerable facilities
- Develop prioritization criteria
- ⇒ Identify where the impacts of hazards should be addressed
- → Identify systemwide resilience needs



RESILIENCE ACTION PLAN STRATEGY AREAS





Maintenance & Operations

Emergency Management



Collaboration & Coordination



RESILIENCE ACTION PLAN NEXT STEPS



Plan due to Governor and Legislature by June 30, 2023



FEDERAL PROTECT PROGRAM

- Formula and discretionary funding
- \$70M a year in formula funding, distributed to districts
 - Minimum 2% planning set-aside
 - 10% cap on pre-construction activities
- Optional Resilience Improvement Plan will increase federal share





PROTECT PROGRAMMING GUIDANCE

- Funding for resilience elements only
 - Resilience PSEE module under development
- FY23 CO/District coordination for project identification and programming of PROTECT funding
- ⇒ FY24-26 Districts will program PROTECT funding
- ⇒ Early identification will smooth programming



What is your organization doing to address resilience?



What strategies do you want to see as part of the Resilience Action Plan?



What resilience-related tools or technical assistance can FDOT provide your organization?



Don't Drive Into the Unknown...



...Stay Away from Flooded Streets!

For more information, please contact: Jennifer Z. Carver, AICP FDOT Office of Policy Planning

jennifer.carver@dot.state.fl.us

850-414-4720



Public Comment

Provide your name and county of residence

Please keep comments to no more than 3 minutes

Next Steps

- Potential dates for Spring 2023 meeting
 - April 18
 - May 11
 - May 24
- Potential topics for next meeting
 - Final Resilience Action Plan
 - Carbon Reduction Strategy update
 - Performance reporting
 - SIS policy update
 - Highway Safety Plan update





THINK AHEAD

You only have seconds to react when approaching an intersection. Over 30% of all traffic fatalities occur from intersection-related crashes*. Avoid distractions and stay alert so you're able to make a safe decision quickly.

It Could Save Your Life.

*Sourced from the Florida Department of Transportation



